





#### **Portfolio Summary**



#### Portfolio Information

Initial Portfolio Composition (on 1.1.2015)

Portfolio Name DA CHF Div Reinv ETF Mandate 50% - UBS ETF (CH) - SMI

100,000

**Country Allocation** 

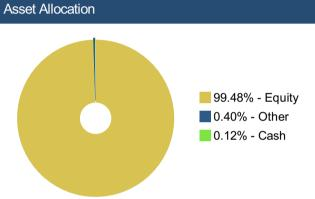
Portfolio Value

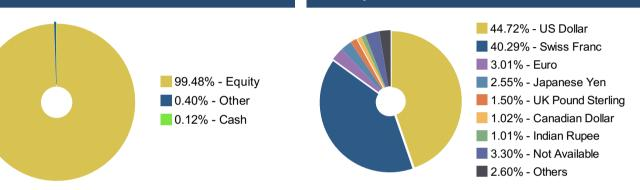
50% - Vanguard Total World ETF

Last Update 21/10/2024

CHF Currency

Summary Characteristics	
	Portfolio
Dividend Yield	1.82
Median Market Cap	35.52 B

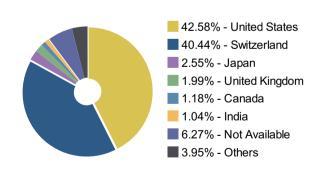


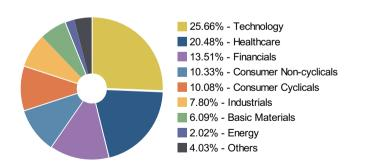


**Currency Allocation** 

Sector Allocation

Portfolio Composition		
Issue Name	Portfolio Weight	
Invesco QQQ Trust, Series 1	17.74%	
UBS ETF (CH) - SMI® (CHF) A-dis	39.40%	
Vanguard Total World Stock Inde	42.86%	







Portfolio Main View									
Issue Name	Currency	Weight	Price Close	TER	Dividend Yield	Contribution 1 YR	TR MTD	TR YTD	TR 1Y
DA_CHF Div Reinv ETF Mandate		100.00%			1.82		2.24	18.57	28.08
Invesco QQQ Trust, Series 1	USD	17.74%	495.42	0.20	0.55	23.27	4.10	24.88	36.57
UBS ETF (CH) - SMI® (CHF) A-dis	CHF	39.40%	124.90	0.20	2.86	38.76	0.87	13.22	21.81
Vanguard Total World Stock Index Fu	USD	42.86%	119.95	0.07	1.39	53.02	2.77	21.35	30.84



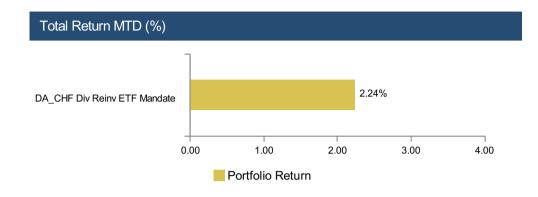
Portfolio Main View as of 21/10/2024				
Issue Name	# of Shares	Value	Price Close	Portfolio Weight
DA_CHF Div Reinv ETF Mandate		100,000.00		100.00%
Invesco QQQ Trust, Series 1	41.38	17,736.68	495.42	17.74%
UBS ETF (CH) - SMI® (CHF) A-dis	315.46	39,400.54	124.90	39.40%
Vanguard Total World Stock Index Fund;ETF	413.06	42,862.78	119.95	42.86%

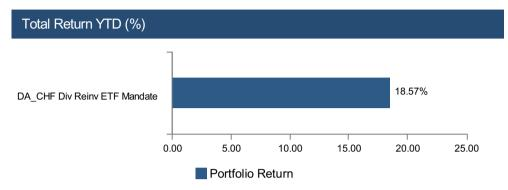
Top 5 Exposures As Of 21/10/2024					
Issue Name	Name	# of Shares	Value	Price - Close	Portfolio Weight
NOVN.S	Novartis Ord Shs	69.72	7,003.17	100.44	7.00%
SMICHA.S	UBS ETF (CH) - SMI® (CHF) A-dis	68.71	6,901.22		6.90%
VT.P	Vanguard Total World Stock Index Fund;ETF	1.02	101.95		0.10%
ROG.S	Roche Holding Par Shs	23.42	6,390.16	272.90	6.39%
SMICHA.S	UBS ETF (CH) - SMI® (CHF) A-dis	23.06	6,294.25		6.29%
VT.P	Vanguard Total World Stock Index Fund;ETF	0.35	95.91		0.10%
NESN.S	Nestle Ord Shs	70.09	6,053.04	86.36	6.05%
SMICHA.S	UBS ETF (CH) - SMI® (CHF) A-dis	68.79	5,940.74		5.94%
VT.P	Vanguard Total World Stock Index Fund;ETF	1.30	112.30		0.11%
UBSG.S	UBS Group Ord Shs	128.25	3,593.50	28.02	3.59%
SMICHA.S	UBS ETF (CH) - SMI® (CHF) A-dis	126.50	3,544.66		3.54%
VT.P	Vanguard Total World Stock Index Fund;ETF	1.74	48.83		0.05%
AAPL.OQ	Apple Ord	15.98	3,269.00	204.58	3.27%

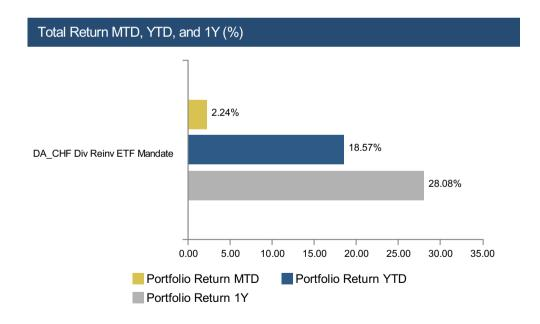


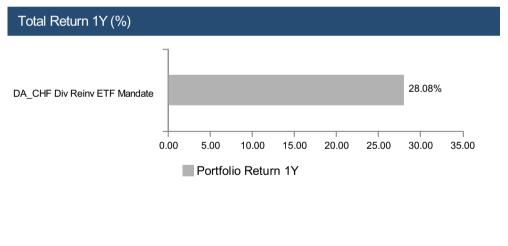
Issue Name	Name	# of Shares	Value	Price - Close	Portfolio Weight
VT.P	Vanguard Total World Stock Index Fund;ETF	8.16	1,668.48		1.67%
QQQ.OQ	Invesco QQQ Trust, Series 1	7.82	1,600.51		1.60%













# Portfolio Rebased to CHF 100 (01/01/2015 - 21/10/2024) 225.00 200.00 175.00 150.00 125.00 100.00

The format and content of this report may not be modified or altered (including, but not limited to, via deletion or addition) in any way. The report has been prepared for information purposes only and does not constitute an offer, investment recommendation, personal advice or solicitation to purchase financial instruments and does not offer or promote any form of investment.

01/01/2020

- DA\_CHF Div Reinv ETF Mandate

01/01/2022

01/01/2016

01/01/2018

01/01/2024

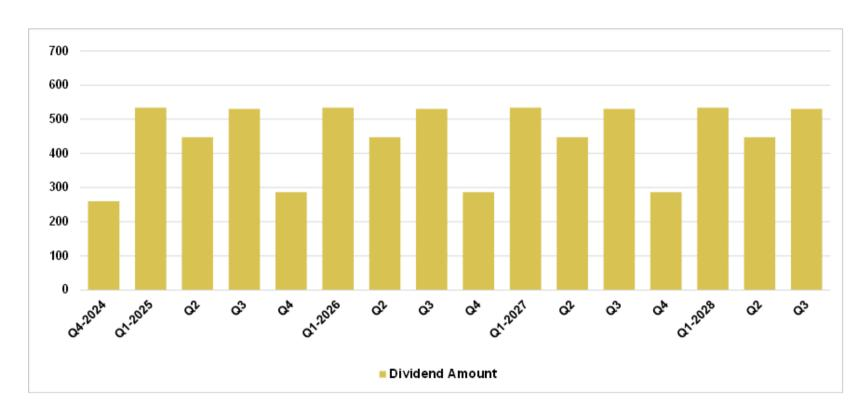
75.00



#### Cash Flow Summary

Period         Dividend Amou           Q4-2024         259.3           Q1-2025         534.1           Q2-2025         447.0           Q3-2025         530.1           Q4-2025         286.5           Q1-2026         534.1           Q2-2026         447.0           Q3-2026         530.1           Q4-2026         286.5           Q1-2027         534.1	7 3 5 0 6 3
Q1-2025 534.1 Q2-2025 447.0 Q3-2025 530.1 Q4-2025 286.5 Q1-2026 534.1 Q2-2026 447.0 Q3-2026 530.1 Q4-2026 286.5	3 5 0 6 3
Q2-2025 447.0 Q3-2025 530.1 Q4-2025 286.5 Q1-2026 534.1 Q2-2026 447.0 Q3-2026 530.1 Q4-2026 286.5	5 0 6 3
Q3-2025 530.1 Q4-2025 286.5 Q1-2026 534.1 Q2-2026 447.0 Q3-2026 530.1 Q4-2026 286.5	0 6 3
Q4-2025 286.5 Q1-2026 534.1 Q2-2026 447.0 Q3-2026 530.1 Q4-2026 286.5	3
Q1-2026 534.1 Q2-2026 447.0 Q3-2026 530.1 Q4-2026 286.5	3
Q2-2026 447.0 Q3-2026 530.1 Q4-2026 286.5	5
Q3-2026 530.1 Q4-2026 286.5	_
Q4-2026 286.5	٥
	v
Q1-2027 534.1	6
	3
Q2-2027 447.0	5
Q3-2027 530.1	0
Q4-2027 286.5	6
Q1-2028 534.1	3
Q2-2024 447.0	5
Q3-2024 530.1	_

Year	Total Amount
2024	259
2025	1'798
2026	1'798
2027	1'798




### **Contact Details**



#### LAPIS ASSET MANAGEMENT LTD

Via Emilio Bossi 6, CH-6900 Lugano, Switzerland

Tel: +41 91 971 16 93, info@lapis.finance, www.lapis.finance



**Disclaimers** 

## LAP/S

- This document is issued and approved by LAPIS Asset Management Ltd (regulated by the Swiss Association of Asset Managers).
- The following information is important and you should read thoroughly if you are unclear at any time as to the purpose of this document.
- Although information in this document has been obtained from sources believed to be reliable, Lapis Asset Management Limited does not represent or warrant its accuracy, and such information may be incomplete or condensed.
- All estimates and opinions in this document constitute our judgment as of the date of the document and may be subject to change without notice.
- Lapis Asset Management Limited will not be responsible for the consequences of reliance upon any opinion or statement contained herein or for any omission.
- This document is for the use of Lapis Asset Management Limited and registered Associates and may not be reproduced or disclosed (in whole or in part) to any other person without our prior written permission.
- The value of investments and the income derived from them can fall as wel as rise, and past performance does not guarantee or predict future performance.

- Investment products may be subject to investment risks, involving but not limited to currency exchange, market risks, counterparty risks, fluctuations in value and, where applicable, possible loss of principal invested.
- The manner in which this document is distributed may be restricted by regulation or law in certain countries and persons who come into possession of this document should inform themselves of and observe any restrictions.
- This document does not constitute an offer to sell, solicit or offer to buy any investment product, and is not intended to be a final representation of the terms and conditions of any product.
- The investments mentioned in this document may not be suitable for all recipients and you should seek professional advice if you have any doubts.
- Clients should obtain legal advice and taxation advice suitable to their particular circumstances.
- Clients understand that equity investing can be a risky endeavour and none
  of the Lapis group companies can be held liable for losses incurred in the
  course of investing on behalf of clients

